# Temenos



### CMP: CHF 16.5

BSE Sensex	18,145
NSE Nifty	5,505
Scrip Details	
Market Cap	CHF 1.1bn
52 week High/Low	CHF 37/12
Bloomberg Code	TMNSF US

TMNSF.PK

14.1

14.5

15.7

PE (1 yr forward)

## Not Rated

#### Temenos Q4 CY11 results disappoints; strong outlook on license growth

Result below estimates: The Q4 CY11 results of Temenos were below estimates. Revenue degrew 15% YoY at USD 127mn - managing to meet lower end of full year guidance of 5-14%. Licence revenues were down 33% over the previous year at USD 41.1mn on an exceptional base of 61mn in Q4CY10. Maintenance revenue remained robust and grew 5% YoY to USD 49.9mn (27% for CY11). EBIT declined 35% YoY, however margins stood at 28% inline in the guided range of 18-26%.

Strong Client adds: It added 9 new customers in the quarter (40 in CY11), and is sitting on record funnel for CY12. However; the average size of the deals are getting smaller owing to larger business coming from Tier 3-5 banks (also higher revenue share in APAC region).

Guidance & Outlook: The company did not guided on revenue growth in view of its ongoing merger negotiations with Misys but guided a license revenue growth of 10-15%; indicating sustained traction in new license sales. It also guided an improvement in EBIT margin by 100-150bps.

View: We remain positive on the segment (core banking products) and expect all major players to maintain systemic growth of 18-20% on licence revenues. We also believe that emergence of opportunities in markets like China and LATAM could be major potential driver for new licence sales growth in coming period. We maintain our **Buy** rating on OFSS with a target price of ₹ 2,560 (valued at 17x of its FY13E earnings).

#### Q4FY11 Result

\* 12 Months forward

Source : Bloomberg

1CHF = 0.9USD

Particulars (USD mn)	Q4CY11	Q3CY11	Q-O-Q (%)	Q4CY10	Y-O-Y (%)	CY11	CY10	Y-O-Y (%)
Licenses	41.1	37.7	9	60.9	(33)	146.0	160.1	(9)
Maintenance	49.9	49.6	1	47.7	5	197.3	154.8	27
Services	36.0	33.6	7	41.2	(13)	130.1	133.1	(2)
Total Revenues	127.0	120.9	5	149.8	(15)	473.4	448	6
Total Operating Cost	91.8	97.1	(5)	96.0	(4)	385.8	314.2	23
Adj. EBIT	35.2	23.8	48	53.8	(35)	87.7	113.7	(23)
Margins (%)	27.7	19.7		35.9		19	25	
Adj. EBITDA	41.2	31.5	31	60.1	(31)	116.8	138.7	(16)
Margins (%)	32.4	26.1		40.1		25	31	
Net Finance Charge*	2.5	2.4	4	6.1	(59)	8.6	6.9	25
FX (Loss/Gain)	2.7	1.3		2.1	()	4.0	1.1	-
Tax	9.0	2.3		0.0		11.3	0.5	
Adj. Net Profit	20.9	17.8	17	49.8	(58)	61.4	107.4	(43)
Adj. EPS	0.3	0.26	15	0.68	(56)	0.87	1.47	(41)
•					. /			. /

Source : Company, Dolat Research

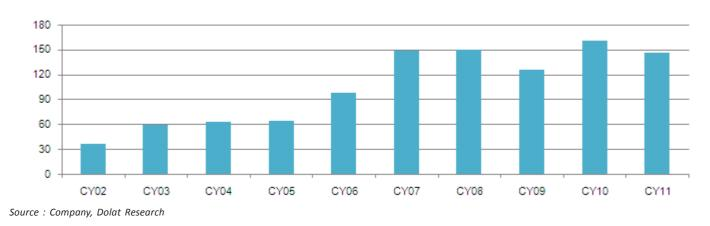
OFSS

Misvs

Temenos

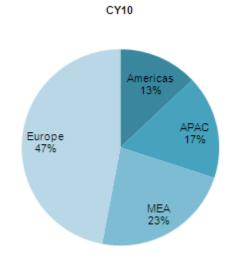


#### License Revenue Trend

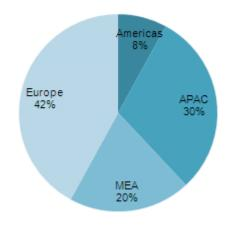


Revenue (USD mn)

#### Geographical Break up (License Revenue)

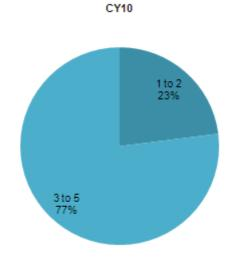


CY11



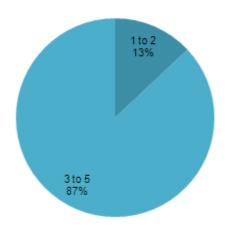
Source : Company, Dolat Research





Source : Company, Dolat Research

CY11





where the second second



BUY ACCUMULATE REDUCE SELL Upside above 20% Upside above 5% and up to 20% Upside up to 5% Negative Returns

Analyst	Sector/Industry/Coverage	E-mail	Tel.+91-2-4096 9700
Amit Khurana, CFA Amit Purohit Bhavin Shah Mayur Milak Priyank Chandra Rahul Jain Rakesh Kumar Ram Modi Sameer Panke Nehal Shah Prachi Save	Director - Research FMCG & Media Pharma & Agro Chem Auto & Auto Ancillary Oil & Gas IT Services Financials Metals & Mining Construction & Infrastructure Midcaps Derivative Analyst	amit@dolatcapital.com amitp@dolatcapital.com bhavin@dolatcapital.com mayurm@dolatcapital.com priyank@dolatcapital.com rahul@dolatcapital.com rakesh@dolatcapital.com ram@dolatcapital.com sameer@dolatcapital.com nehals@dolatcapital.com	91-22-40969745 91-22-40969724 91-22-40969731 91-22-40969749 91-22-40969737 91-22-40969754 91-22-40969750 91-22-40969755 91-22-40969753 91-22-40969733
Associates	Sector/Industry/Coverage	E-mail	Tel.+91-22-4096 9700
Dhaval S. Shah Hardick Bora Hetal Shah Mahvash Ariyanfar Praveen Kumar Pranav Joshi Rohit Natarajan	Engineering & Capital Goods Pharma & Agro Chem Financials Economy & Midcaps IT Services Financials Construction & Infrastructure	dhaval@dolatcapital.com hardickb@dolatcapital.com hetals@dolatcapital.com mahvash@dolatcapital.com praveen@dolatcapital.com pranavj@dolatcapital.com rohit@dolatcapital.com	91-22-40969726 91-22-40969748 91-22-40969725 91-22-40969736 91-22-40969723 91-22-40969706 91-22-40969751
Equity Sales/Dealing	Designation	E-mail	Tel.+91-22-4096 9797
Purvag Shah Janakiram Karra Vikram Babulkar Kapil Yadav Aadil R. Sethna Chirag Makati P. Sridhar Parthiv Dalal Mihir Thaker	Principal Director - Institutional Sales Director - Institutional Sales AVP - Institutiona Sales Head of Derivatives Asst. Vice President - Derivatives Head Dealing - Equities Senior Sales Trader Senior Sales Trader	purvag@dolatcapital.com janakiram@dolatcapital.com vikram@dolatcapital.com kapil@dolatcapital.com aadil@dolatcapital.com chiragm@dolatcapital.com sridhar@dolatcapital.com parthiv@dolatcapital.com mihir@dolatcapital.com	91-22-40969747 91-22-40969712 91-22-40969746 91-22-40969735 91-22-40969708 91-22-40969702 91-22-40969728 91-22-40969705 91-22-40969727

#### Dolat Capital Market Pvt. Ltd.

20, Rajabahadur Mansion, 1st Floor, Ambalal Doshi Marg, Fort, Mumbai - 400 001

This report contains a compilation of publicly available information, internally developed data and other sources believed to be reliable. While all reasonable care has been taken to ensure that the facts stated are accurate and the opinion given are fair and reasonable, we do not take any responsibility for inaccuracy or omission of any information and will not be liable for any loss or damage of any kind suffered by use of or reliance placed upon this information. **For Pvt. Circulation & Research Purpose only.** 

Our Research reports are also available on Reuters, Thomson Publishers and Bloomberg (DCML <GO>)